

GOVERNMENT OF KARNATAKA

DEPARTMENT OF HEALTH & FAMILY WELFARE

COVID-19

MEDIA BULLETIN

DATE: 31.12.2022

The first case of Corona Virus infection, which has caused a pandemic resulting in catastrophic health implications and human miseries throughout the globe, was detected in state on 08.03.2020. It was a case of international traveler returning to Bengaluru Urban.

A robust surveillance system with elaborate contingency plan is in place for limiting the spread of the disease.

In the fight against COVID-19 pandemic an effective intervention in the form of COVID vaccination has been implemented in Karnataka since January 16th 2021 as per Government of India operational guidelines.

The state is addressing the ongoing challenge of COVID 19 through the 5 pillars of Management i.e., "Test- Track- Treat- Vaccinate and Adherence to COVID Appropriate Behaviour".

1	Today's Discharges	64
2	Total Discharges	4031390
3	Today's Tests Conducted	14378
4	Total Tests Conducted	69719173
5	New Cases Reported Today (30.12.2022, 00:00 to 23:59)	46
6	Total Active Cases	342
7	Today's Deaths Reported	1
8	Total Covid Deaths	40266
9	Total Positive Cases	4072040
10	Positivity Rate for the day (30.12.2022, 00:00 to 23:59)	0.22%
11	Weekly Total Positivity Rate [#]	0.79%
12	Case Fatality Rate (CFR) for the day (30.12.2022, 00:00 to 23:59)	2.17%
13	Weekly Case Fatality Rate#	0.31%

From 25-12-2022 to 31-12-2022

Date: 31-12-2022

		CUMULATIVE						
SI. No	Intl Airport	No of Intl flights	No of passengers			Positive Reports	Positive (Dec - 2022)	Positive since 2020
1	Bengaluru	5	653	15	0	0	22	3597
2	Managaluru	34	6850	146	116	0	0	678

	Particulars	Cumulative
Α	Total Passengers screened at Air ports	2116087
В	Total Passengers tested at Airports	67094







COVID-19 Vaccination cove Source: CoWIN	N Portal district wise	
	Day 714 (till 3:30 PM)	Cumulative (16.01.2021 to 31.12.2022)
Achievement of HCW 1st dose	1	766597
Achievement of HCW 2nd dose	3	766883
Achievement of HCW Precaution Dose	90	533749
Achievement of FLW 1st dose	0	946324
Achievement of FLW 2nd dose	5	949209
Achievement of FLW Precaution Dose	125	598426
Achievement of 12-14 years 1st dose	16	2324774
Achievement of 12-14 years 2nd dose	9	2150121
Achievement of 15-17 years 1st dose	46	2815003
Achievement of 15-17 years 2nd dose	76	2713648
Achievement of 18-44 years 1st dose	201	29385209
Achievement of 18-44 years 2nd dose	294	29527286
Achievement of 44-59yrs 1st dose	30	11599282
Achievement of 44-59yrs 2nd dose	51	11767947
Achievement of above 60 years 1st dose	19	7320476
Achievement of above 60 years 2nd dose	19	7446346
Achievement of 18+ years Precaution Dose	8945	5773931
Achievement of 60+ years Precaution Dose	924	3599841
Achievement of > 45 years 1st dose	49	18919758
Achievement of > 45 years 2nd dose	70	19214293
Total 1st dose administered	313	55157665
Total 2nd dose administered	457	55321440
Total Precaution Doses administered	10084	10505947
Total Achievement	10854	120985052
Severe AEFIs	0	2
Serious AEFIs	0	23

LABORATORY DATA

Test done details -30-12-2022										
Date	Rapid Antigen Detection Test	RT PCR & Other methods	Total Test							
Today	4102	10276	14378							
Cumulative Total (For 2022- till today)	3162033	9969718	13131751							
Cumulative Total (For year 2021)	6954678	35436679	42391357							
Cumulative Total (for year 2020)	3726803	10469262	14196065							
Cumulative Total (Tilldate)	13843514	55875659	69719173							

	Genome Sequencing COVID -19 Variants identified till date.											
SI.		March 20	21- Dec-2021	Jan-202	2- Oct-2022	N	ov-22	Grand Total				
No.	VoC/VoI	VOC reported	% contribution	VOC reported	VOC % eported contribution		% contribution	VOC reported	% contribution			
1	Alpha	156	3.50%	-	-	-		156	0.81%			
2	Beta	8	0.20%	-	-	-		8	0.04%			
3	Delta & its Sublineages	4027	90.70%	599	4.20%	0	0.00%	4626	24.20%			
4	Others (ETA/kappa/pango)	184	4.10%	683	4.80%	296	57.60%	1163	6.09%			
5	Omicron	66	1.50%	12852	90.90%	217	42.30%	13135	68.81%			
5a	i. BA1.1.529	62	93.90.%	1808	14.00%	0	0.00%	1870	14.23%			
5b	ii. BA1	4	6.10%	132	1.00%	0	0.00%	136	1.00%			
5c	iii. BA2	-		9681	75.30%	197	90.70%	9878	75.20%			
5d	iV. BA3*	-	-	19	0.14%	0	0.00%	19	0.14%			
5e	V. BA4*	-	-	102	0.79%	0	0.00%	102	0.77%			
5F	VI. BA5*	-	-	1110	8.60%	20	9.21%	1130	8.60%			
	Total	4441		14134		513		19088				

^{*}Data received from SSU.









Programmatic Updates

Mental Health Counselling Data (held on 30.12.2022)

No of patients counselled	Cumulative No of patients counselled
15	2807109

1	Karnataka has operationalised State Control Room & District Control Room for real time monitoring, address COWIN portal issues, AEFI queries and media scanning.
02	"Corona Watch" Mobile AP-P- can be downloaded from https://covid19.karnataka.gov. inIn this app you can see
	the spots visited by Positive Patients up to 14 days Prior to testing Positive. Also, it shows the nearest First
	Respondent Hospitals and Helpline numbers.
03	During the COVID-19 lockdown period, for assisting public on fever, cold, cough & respiratory
	Problems a unique helpline Number 14410 called "Apthamitra" has been started by Government of
	Karnataka. 210 lines have been reserved for receiving calls of COVID-19.
04	To know the Result of the Covid test using SRF ID, please followthe link-
	https://www.covidwar.karnataka.gov.in/service1

Appeal to Public: Any individual who has been in personal contact with COVID-19 infected person must remain in Home Isolation irrespective of having any symptoms or not. Also, should self-notify if symptomatic to nearest Government Hospital or free call "Aptamitra" Helpline 14410. Follow COVID appropriate behavior such as maintain personal hygiene, wear mask covering both nose and mouth, use tissue paper/handkerchief while coughing or sneezing, frequently wash hands with soap and water or use hand sanitizer, maintain social distance and avoid attending mass social gatherings etc.,

Help us to Help you ←-----Stay Home, Be Safe
Let us fight COVID-19 together

All the Guidelines and Advisories are available at State Health and Family Welfare Department Website:

https://karunadu.karnataka.gov.in/hfw/kannada/Pages/covid-19.aspx


Govt. of Karnataka Official COVID-19 Information Website:

http://covid19.karnataka.gov.in



Date: 31-12-2022








COVID-19 Vaccination Program Information:

								200					on cove								
	District	Achievem	ent Health C	are Worker	ans:	imulat ent Front L	V 85%	Achievem	31.12.2022, 3:30 PM (Source: Achievement of 12-14		Achieveme	t WISE CO ent of 18-44 ars		of 45+ years	Lancon Lancon		Total Achievement				
.No.		1st Dose	2nd Dose	Precaution Dose	1st Dose	2nd Dose	Precaution Dose	1st Dose	2nd Dose	1st Dose	2nd Dose	1st Dose	2nd Dose	1st Dose	2nd Dose	Precaution Dose	Precaution Dose	1st Dose	2nd Dose	Precaution Dose	Total Doses Administered
1	BBMP	210408	207195	97271	382020	373504	141618	297134	254098	360871	353321	5754328	5656844	2677332	2641728	724442	394090	9682093	9486690	1357421	20526204
2	Belagavi	44526	44844	37985	69151	69205	55694	188091	177662	232775	227480	2092819	2140506	1438559	1477480	342789	286850	4065921	4137177	723318	8926416
3	Mysore	40375	40870	26516	36040	36577	21286	109409	108266	135305	134845	1388657	1406878	1035400	1055073	427888	205778	2745186	2782509	681468	6209163
4	Bellary	22180	22584	19854	21521	21518	14404	126598	119997	157164	151506	1304523	1324219	749087	770174	355078	137415	2381073	2409998	526751	5317822
5	Tumkur	22969	23062	19771	20663	21941	14395	90168	81739	100646	96690	1077195	1077002	914844	927554	155632	109339	2226485	2227988	299137	4753610
6	Kalaburgi	23724	24003	13827	25976	26071	17096	120383	105082	151075	129023	1159250	1183263	658526	685714	110301	73236	2138934	2153156	214460	4506550
7	Vijayapura	16706	16989	12413	27565	27573	23800	100525	98473	118087	106912	1036413	1015542	640301	644997	227252	121527	1939597	1910486	384992	4235075
8	Dakshina Kannada	50261	48851	29880	14148	14561	12156	71764	67971	95998	95025	946198	954748	707616	712533	98551	86593	1885985	1893689	227180	4006854
9	Dharwad	22160	22249	19625	18316	18847	19945	74375	64792	84029	79556	902637	906900	567485	582417	171106	92390	1669002	1674761	303066	3646829
10	Hassan	17500	17787	14052	18294	18898	13664	51464	49004	60600	58066	734148	741270	610297	623255	214972	183612	1492303	1508280	426300	3426883
11	Mandya	15343	15590	13928	14440	15036	13513	54427	51484	60329	59903	691500	715162	633259	653011	213461	180612	1469298	1510186	421514	3400998
17	Bagalkot	18111	18316	13448	26214	26178	13553	81910	71988	93024	88332	840929	835561	538086	543628	98648	86546	1598274	1584003	212195	3394472
13	Raichur	14963	15288	13223	11492	11942	12049	86775	82066	82571	80991	873875	880995	465331	475050	174464	74445	1535007	1546332	274181	3355520
14	Bangalore Urban	35048	34239	20703	28904	30694	28728	56462	50752	62282	61178	949552	927778	388559	377242	202898	64713	1520807	1481883	317042	3319732
15	Chitradurga	13631	14280	14808	29997	29674	32890	60740	54835	75404	73272	700738	706527	541114	549352	130884	130314	1421624	1427940	308896	3158460
16	Shimoga	23171	22797	13614	18194	18047	9195	58274	49861	72260	69889	735712	728659	555574	562365	120843	73554	1463185	1451618	217206	3132009
17	Davanagere	15957	15940	11692	15942	16324	8336	54101	53396	79786	79120	697264	705273	519565	532531	191626	102162	1382615	1402584	313816	3099015
18	Bidar	13603	13863	11378	22582	22945	16697	73134	67095	87230	84566	739503	763592	487425	510191	91838	77048	1423477	1462252	196961	3082690
19	Kolar	14829	15154	13649	17450	18117	19097	55059	51969	76030	72652	721452	749608	452129	470808	181421	127982	1336949	1378308	342149	3057406
20	Haveri	9738	9896	8655	9052	9503	8378	59515	59135	76738	73309	727696	729944	460304	471123	110968	75515	1343043	1352910	203516	2899469
21	Koppal	10231	10362	11053	12268	12633	12464	67181	66478	84049	82424	626379	620267	355356	366329	194451	87814	1155464	1158493	305782	2619739
22	Uttar Kannada	15452	15546	13320	11067	11391	9312	44645	44058	57304	56262	575176	578167	472848	482314	126777	95006	1176492	1187738	244415	2608645
23	Udupi	24295	24328	18845	7315	7576	6848	35901	35876	49360	48950	510573	506794	463453	463221	131225	144117	1090897	1086745	301035	2478677
24	Chikkaballapur	9716	9917	8899	10768	11064	8791	44788	43144	59063	58221	546699	546235	417613	425193	173971	91923	1088647	1093774	283584	2466005
25	Yadgir	6254	6430	6406	17768	17807	12717	63198	52338	63324	58142	529585	547730	290148	306055	177810	59190	970277	988502	256123	2214902
26	Ramanagara	9262	9591	9081	12907	13415	13418	34080	31281	40079	38610	450334	462546	357850	365580	126621	119447	904512	921023	268567	2094102
27	Bangalore Rural	11353	11615	9584	17598	18578	15751	39917	37789	41385	40392	512765	551587	297287	297661	131363	50399	920305	957622	207097	2085024
28	Chikamagalur	10132	10313	8319	7874	8245	4870	33889	33572	42409	42144	423015	435020	379070	383927	119632	74423	896389	913221	207244	2016854
29	Gadag	10367	10521	9150	8980	9231	7015	41930	38755	59183	57720	487365	480137	313443	317527	79034	61551	921268	913891	156750	1991909
30	Chamarajanagar	7991	8109	7043	7016	7221	6383	30428	28833	32325	31739	427924	419710	351585	357579	106915	91524	857269	853191	211865	1922325
31	Kodagu	6341	6354	5757	4802	4893	4363	18509	18332	24318	23408	221005	228822	180312	182681	61070	40726	455287	464490	111916	1031693
	Total	766597	766883	533749	946324	949209	598426	2324774	2150121	2815003	2713648	29385209	29527286	18919758	19214293	5773931	3599841	55157665	55321440	10505947	120985052










	Districtwise Abstract of COVID-19													
SI. No	District Name	Today's Positives	Total Positives	Today's Discharges	Total Discharges	Total Active Cases	Today's Reported Covid Deaths	Total Covid Deaths	Death due to Non- Covid reasons#					
1	Bagalakote	0	41207	0	40838	0	0	369	0					
2	Ballari	0	117393	0	115602*	2	0	1787	2					
3	Belagavi	0	101823	0	100813*	2	0	1006	2					
4	Bengaluru Rural	0	80371	0	79457	2	0	912	0					
5	Bengaluru urban	36	1876786	62	1859500*	295	0	16990	1					
6	Bidar	0	30055	0	29631	0	0	420	4					
7	Chamarajanagara	0	44377	0	43838	0	0	528	11					
8	Chikkaballapura	0	56172	0	55706	3	0	462	1					
9	Chikkamagaluru	2	58083	0	57671	5	0	407	0					
10	Chitradurga	0	46593	0	46351	0	0	242	0					
11	Dakshina Kannada	0	137192	0	135329	1	0	1852	10					
12	Davanagere	1	58174	0	57544	2	0	628	0					
13	Dharwada	0	86392	0	84975	1	0	1409	7					
14	Gadag	0	30696	0	30357	0	0	339	0					
15	Hassana	0	145825	1	144512	2	0	1309	2					
16	Haveri	0	27226	0	26552	0	0	674	0					
17	Kalaburagi	0	77653	0	76760	2	0	891	0					
18	Kodagu	1	50858	0	50502	1	0	354	1					
19	Kolara	0	64193	0	63524	2	0	667	0					
20	Koppala	0	41585	0	41040	1	0	544	0					
21	Mandya	1	102447	0	101732	3	0	712	0					
22	Mysuru	1	233982	0	231403	6	1	2573	0					
23	Raichuru	2	46323	0	45952	2	0	369	0					
24	Ramanagara	0	31322	0	30970	3	0	349	0					
25	Shivamogga	2	84653	1	83505	2	0	1145	1					
26	Tumakuru	0	160876	0	159652	1	0	1223	0					
27	Udupi	0	96450	0	95899	1	0	550	0					
28	Uttara Kannada	0	72040	0	71219	2	0	819	0					
29	Vijayapura	0	41232	0	40709	1	0	522	0					
30	Yadagiri	0	30025	0	29814	0	0	211	0					
31	Others*	0	36	0	33	0	0	3	0					
	Total	46	4072040	64	4031390	342	1	40266	42					

[^]Others include Cases of other States and International Quarantined Passengers.

^{*}Includes deemed to be discharged cases (subject to verification of record) as cases are beyond 10 days.









[#]Cumulative total of Non COVID deaths reported till today.

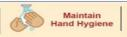
Annexure – I

	Today's Discharges										
CL NI -	District No.	T - 1 - 1									
Sl.No	District Name	Total	Patient Number*								
1	Bagalakote	0	0								
2	Ballari	0	0								
3	Belagavi	0	0								
4	Bengaluru Rural	0	0								
5	Bengaluru Urban	62	4124365 4124397 4127997 4128068 4128069 4128079 4128080 4128083 4128091 4128095 4128098 4128099 4128104 4128105 4128106 4128107 4128108 4128109 4128110 4128113 4128115 4128116 4128117 4128118 4128120 4128126 4128127 4128131 4128132 4128133 4128134 4128136 4128142 4128149 4128157 4128160 4128163 4128181 4128190 4128196 4128199 4128203 4128204 4128223 4128227 4128232 4128234 4128236 4128237 4128238 4128240 4128251 4128255 4128256 4128279 4128112 4128200 4128211 4128258 4128262 4128265 4128310								
6	Bidar	0	0								
7	Chamarajanagara	0	0								
8	Chikkaballapura	0	0								
9	Chikkamagaluru	0	0								
10	Chitradurga	0	0								
11	DakshinaKannada	0	0								
12	Davanagere	0	0								
13	Dharwada	0	0								
14	Gadag	0	0								
15	Hassana	1	4128217								
16	Haveri	0	0								
17	Kalaburagi	0	0								
18	Kodagu	0	0								
19	Kolara	0	0								
20	Koppala	0	0								
21	Mandya	0	0								
22	Mysuru	0									
23	Raichuru	0	0								
24	Ramanagara										
25	Shivamogga	0	4128213								
26	Tumakuru	0	0								
27	Udupi		0								
28	Uttara Kannada	0	0								
29	Vijayapura	0	0								
30	Yadagiri	+									
	Total	64									

^{*} Patient numbers are State P Code









Annexure – 2

	Today's Reported COVID-19 Deaths: 01													
SI. No	District	State P No.	Age in Yrs	Sex	Descr iption	Symptoms	Co- Morbidities	DOA	DOD	Place of Death				
1.	Mysuru	4128450	29	Female	SARI	Breathlessness	ТВ	29-12-2022	29-12-2022	Designated Hospital				







